





Quality Changes the World

QUALITY CHANGES THE WORLD

Established in October 2020, Sany Aerial Work Equipment is part of the Sany Group. This division is dedicated to the research, development, manufacturing, sales, and service of aerial work platform products. Sany Aerial Work Equipment is strategically positioned within the Sany Group as one of two new business that represent Sany Group's continued expansion the construction equipment market.

Since its establishment, Sany Aerial Work Equipment has aligned itself with the group's vision and commitment to delivering high-quality aerial work products while offering comprehensive customer service. A strong emphasis is placed on cultivating high-quality talent within the industry and providing customers with comprehensive aerial work platform solutions, generating greater value for customers with both products and service.





SANY AERIAL WORK EQUIPMENT Co., Ltd

Address: No. 18-688, Industrial Road, Gaoxin District, Wuxing District, Huzhou, Zhejiang Province

Copyright version on 2024 January

This manual was produced in January 2024. If there are any updates to the product parameters and configurations, no separate notice will be given. The images in this manual are for illustrative

purposes only. The right to interpret within the scope permitted by law belongs to our company. Reproduction and citation are not allowed without permission.

SANY **Aerial Work Platform** MOBILE ELEVATING **WORK PLATFORMS**





www.sanyglobal.com

ARTICULATING BOOM LIFT SPA20AC Intelligent digital equipment management system and visual human-machine interaction system for improved efficiency and intelligence Industry-leading fast charging technology for quickly recharging Stable sunken layout for smoother operations Fully proportional valve group and controls for more precise movements Efficient poprietary boom descent technology with zero energy consumption IP67 rated electrical parts, for exceptional durability 90+% common parts with the Sany boom product family, for easier maintenance and parts availability continuous rotation for ease of operation Tight turning radius High stability Elevates in tight coefficient spaces SAN Large battery capacity continuous Low TCO

All products of the Sany aerial work platform series comply with CE standards


This printed matter is not part of the contract and does not constitute a component of the vehicle purchase contract.

Due to continuous product improvement, we reserve the right to change product models, specifications, and configurations without prior notice. The pictures are for reference only, and the actual product shall prevail.

The products in the pictures may have non-standard configurations, and some components may need to be purchased separately. (Within the scopes permitted by law, Sany has the final interpretation right)

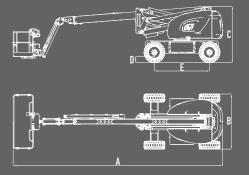
Copyright version on 2024 January

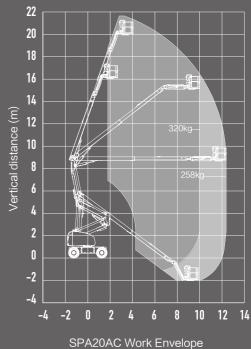
ARTICULATING BOOM LIFT





Model	SPA20AC(SPA66AC)	
	Metric	Imperial
	Dimensions	
Platform height max.	20.0m	65ft7in
Working height max.	22.0m	72ft2in
Horizontal outreach max.	12.4m	40ft8in
A-Length (stowed)	9.47m	31ft1in
B-Width (stowed)	2.49m	8ft2in
C-Height (stowed)	2.55m	8ft4in
Platform dimension(L × W)	2.44m × 0.91m	8ft × 3ft
D-Ground clearance	0.28m	11in
E-Wheelbase	2.50m	8ft2in
Lift capacity [Unrestricted/Restricted/Restricted]	258kg/320kg	569lb/706lb
Turntable tail swing	0.60m	2ft
lib rotation	+70° /-65°	
urntable rotation	360° Continuous	
Platform rotation	180°	
	Performance	
Platform occupancy max. (Unrestricted/Restricted)	2 Persons and tools/2 Persons and tools	
Tilt sensor activation	X-5° /Y-5°	
Turning radius max.(inside/outside)	4.6m/7.5m	15ft1in/24ft7in
Gradeability	45%	
Drive speed-stowed	0-5.7km/h	0-3.5mph
Drive speed-raised	0-0.8km/h	0-0.5mph
	Power	
Drive × Steer	4WD×2WS	





SANY AERIAL WORK EQUIPMENT Co., Ltd

Others 10100kg

22266lb

48V/400Ah (Lead acid battery)

100~240V AC

Battery

Weight

Charger (input)

TELESCOPIC BOOM LIFT



♦ All products of the Sany aerial work platform series comply with CE standards

This printed matter is not part of the contract and does not constitute a component of the vehicle purchase contract.

Due to continuous product improvement, we reserve the right to change product models, specifications, and configurations without prior notice.

The pictures are for reference poly and the actual product health party.

The pictures are for reference only, and the actual product shall prevail.

The products in the pictures may have non-standard configurations, and some components may need to be purchased separately. (Within the scopes permitted by law, Sany has the final interpretation right)

Copyright version on 2024 January

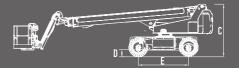
TELESCOPIC BOOM LIFT


SPT20AC

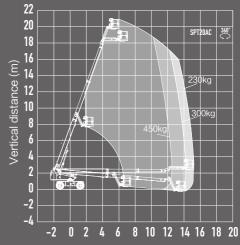
Compliant with CE standards



Model	SPT20AC(SPT66AC)	
	Metric	Imperial
	Dimensions	Imperiat
Platform height max.		65ft
Working height max.	21.8m	71ft6in
Horizontal outreach max.	 15.2m	49ft10in
A-Length (stowed)	9.90m	32ft6in
B-Width (stowed)	2.49m	8ft2in
C-Height (stowed)	2.57m	8ft5in
Platform dimension(L × W)	2.44m×0.91m	8ft × 3ft
D-Ground clearance	0.28m	11in
E-Wheelbase	2.50m	8ft2in
Lift capacity (Unrestricted/Restricted)	230kg/300kg/450kg	507lb/662lb/992lb
Turntable tail swing	1.45m	4ft9in
Jib rotation	+70° /-65°	
Turntable rotation	360° Continuous	
Platform rotation	180°	
	Performance	
Platform occupancy max. (Unrestricted/Restricted)	2 Persons and tools 2 Persons and tools 3 Persons and tools	
Tilt sensor activation	X-5°	/ Y-5°
Turning radius max.(inside/outside)	4.6m/7.5m	15ft1in/24ft7in
Gradeability	45%	
Drive speed-stowed	0-5.5km/h	0-3.4mph
Drive speed-raised	0-0.8km/h	0-0.5mph
	Power	
Drive × Steer	4WD×2WS	
Battery	76.8V/320Ah(Lithium battery)	
Charger (input)	100~240V AC	
	Others	
Weight	10150kg	22377lb







SPT20AC Work Envelope

SANY AERIAL WORK EQUIPMENT Co., Ltd